Figure H1-ANE

SUPPLY CHAIN COST DIAGRAM

Home Heating Fuels

Zone 1-ANE - Avalon North East

Product from Avalon Terminals and Come by Chance Refinery

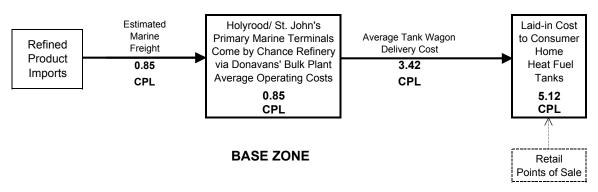


Figure H1-ANW

SUPPLY CHAIN COST DIAGRAM

Home Heating Fuels Zone 1-ANW - Avalon North West

Product from Avalon Terminals and Come by Chance Refinery

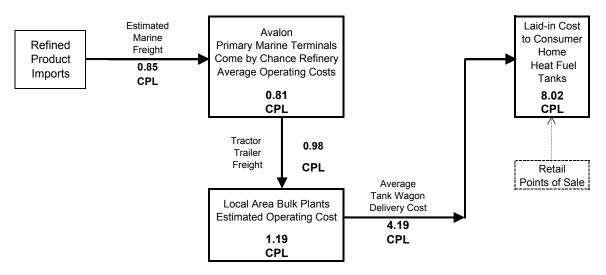


Figure H1-AS

SUPPLY CHAIN COST DIAGRAM

Home Heating Fuels **Zone 1-AS - Avalon South** Product from Avalon Terminals and Come by Chance Refinery

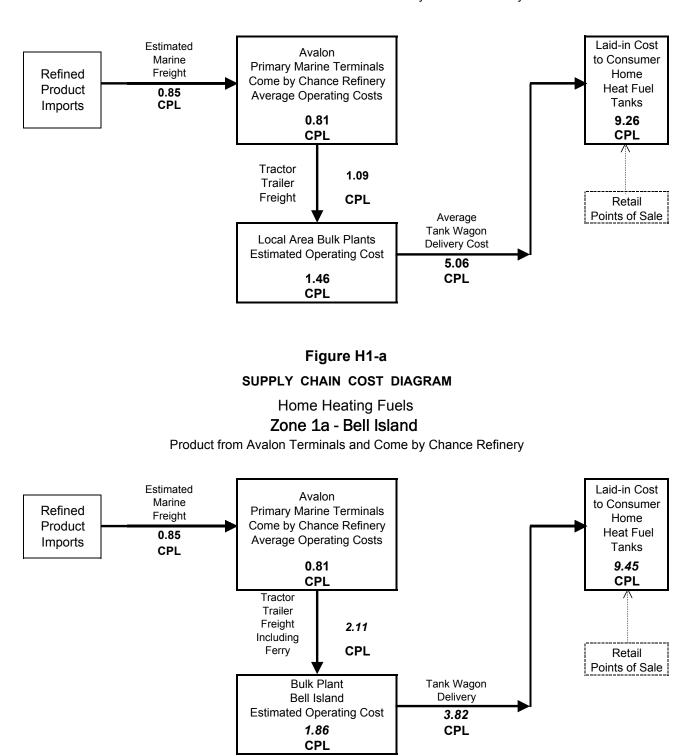


Figure H2

SUPPLY CHAIN COST DIAGRAM

Home Heating Fuels **Zone 2 - Burin-Bonavista Peninsulas** Product from Avalon Terminals and Come by Chance Refinery

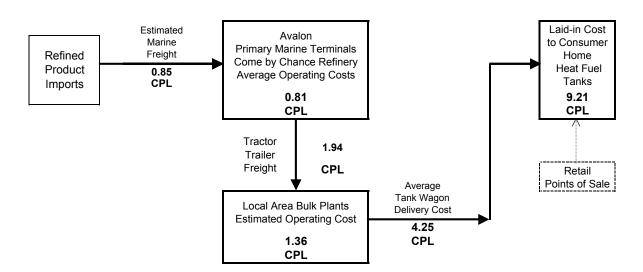


Figure H3

SUPPLY CHAIN COST DIAGRAM

Home Heating Fuels

Zone 3 - Central Newfoundland

Product from Avalon Terminals and Come by Chance Refinery

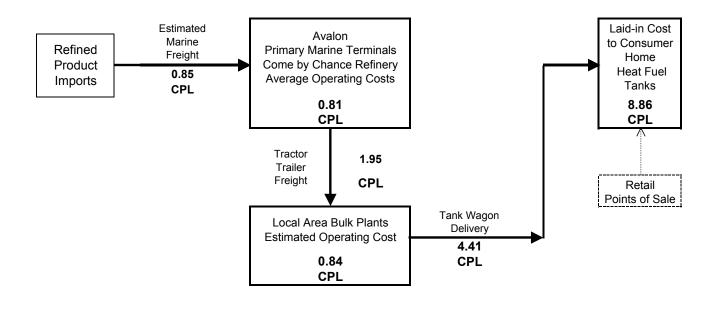
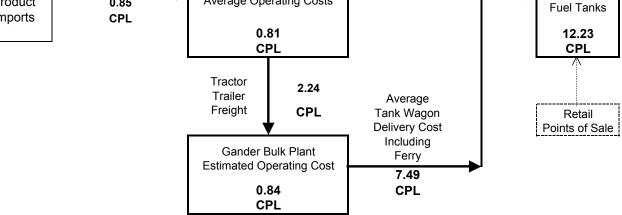


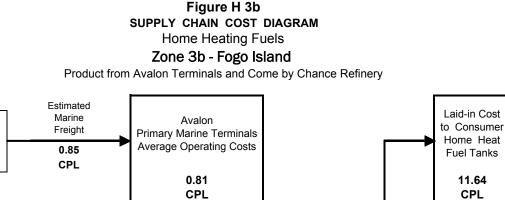
Figure H 3a SUPPLY CHAIN COST DIAGRAM Home Heating Fuels Zone 3a - St. Brendan's (Island) Product from Avalon Terminals Estimated Marine Avalon Freight Refined **Primary Marine Terminals** Average Operating Costs Product 0.85 Imports CPL



Laid-in Cost

to Consumer

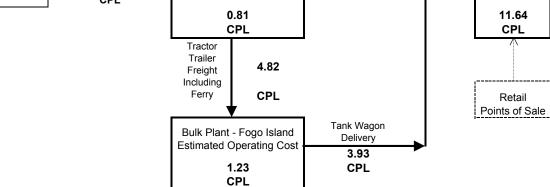
Home Heat



Refined

Product

Imports



Fuel Tanks

Figure H 3c SUPPLY CHAIN COST DIAGRAM Home Heating Fuels Zone 3c - Change Islands

Product from Avalon Terminals via Fogo Bulk Plant

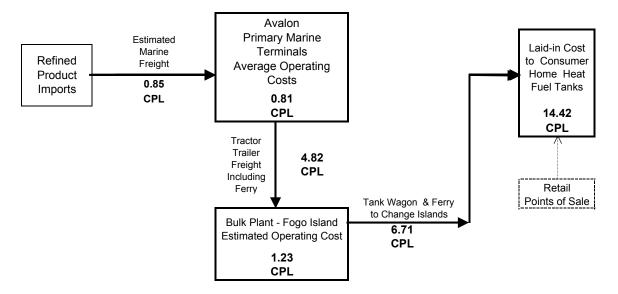
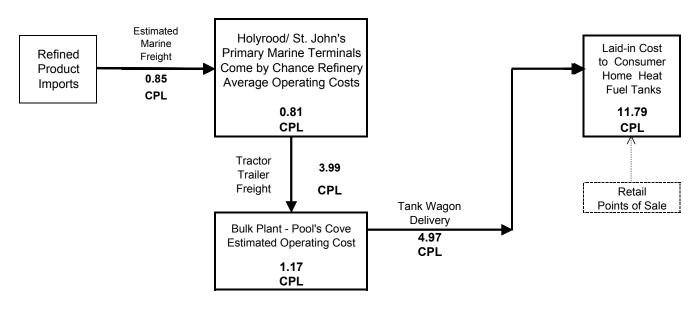
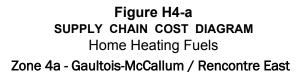
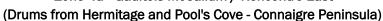


Figure H4 SUPPLY CHAIN COST DIAGRAM Home Heating Fuels Zone 4 - Connaigre Peninsula







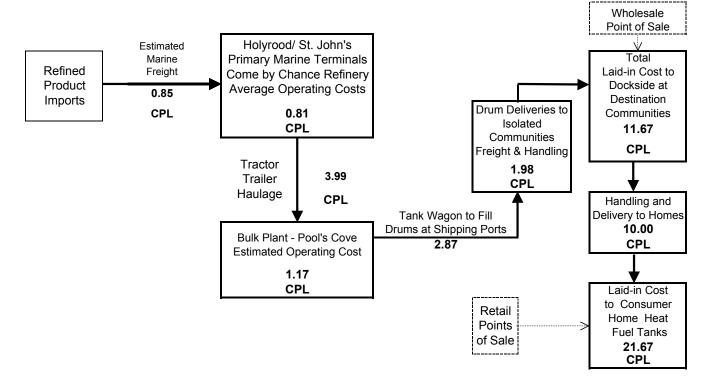
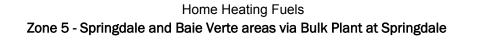


Figure H5 SUPPLY CHAIN COST DIAGRAM



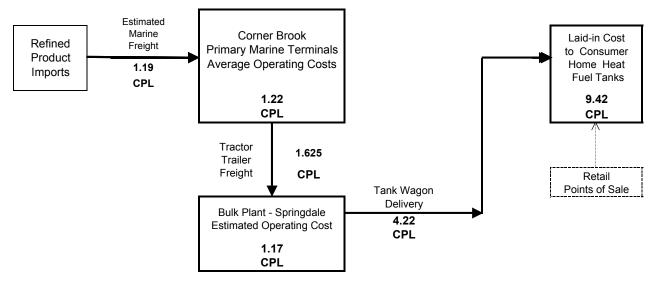
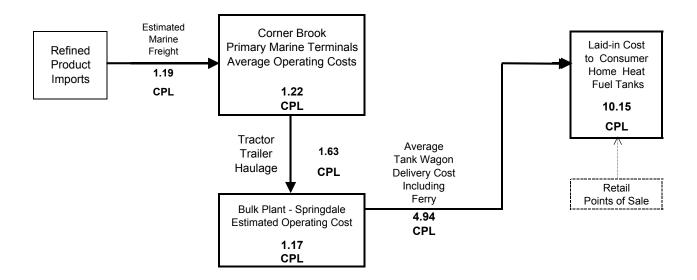
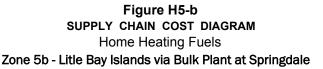


Figure H5-a SUPPLY CHAIN COST DIAGRAM Home Heating Fuels Zone 5a - Long Island via Bulk Plant at Springdale








Figure H6

SUPPLY CHAIN COST DIAGRAM

Home Heating Fuels Zone 6 - Corner Brook and Area

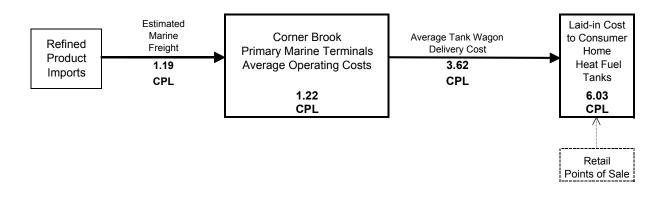
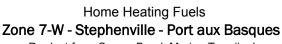


Figure H7-W SUPPLY CHAIN COST DIAGRAM



Product from Corner Brook Marine Termiinals

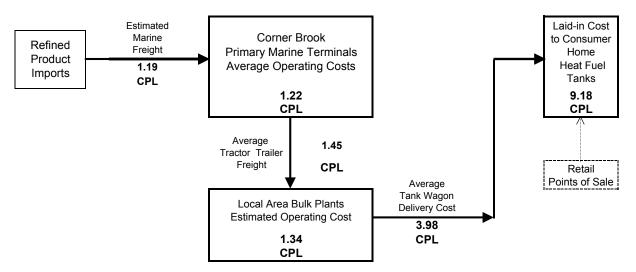


Figure H7-SE

SUPPLY CHAIN COST DIAGRAM

Home Heating Fuels

Zone 7-SE - Burgeo

Product from Corner Brook Marine Termiinals

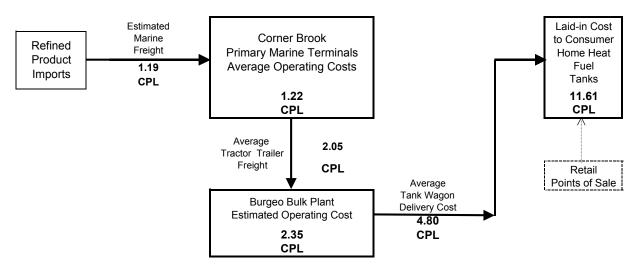


Figure H7-a

SUPPLY CHAIN COST DIAGRAM

Home Heating Fuels **Zone 7a - Ramea (Island)** Product from Corner Brook Marine Termiinals

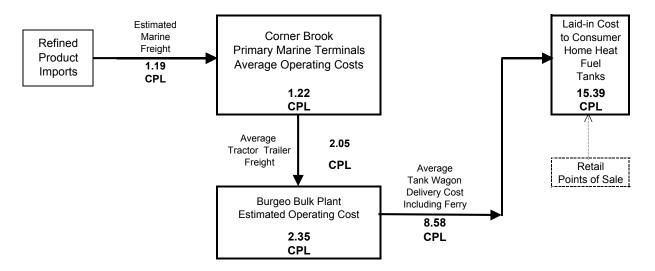
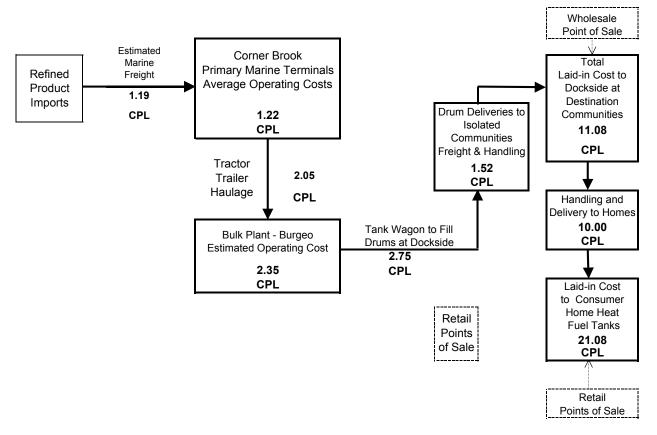


Figure H7-b

SUPPLY CHAIN COST DIAGRAM Home Heating Fuels Zone 7b - Grey River & Francois / La Poile & Grand Bruit (Drums from Burgeo Shipped via Freight Ferry)*



* Also applicable to Automotive Diesel Fuel delivered in drums to these communities via Freight Ferry

Figure H8

SUPPLY CHAIN COST DIAGRAM

Home Heating Fuels **Zone 8 - Northern Peninsula South** Product direct from Corner Brook Marine Terminals

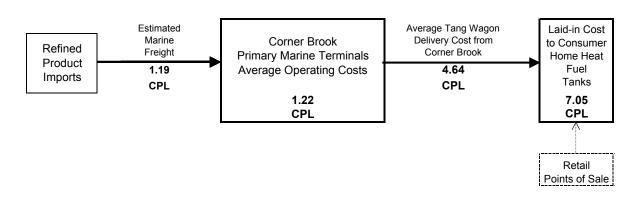


Figure H9 SUPPLY CHAIN COST DIAGRAM

Home Heating Fuels **Zone 9 - Northern Peninsula North** Product from Corner Brook Marine Terminals




Figure H10

SUPPLY CHAIN COST DIAGRAM

Home Heating Fuel (Stove Oil) Zone 10 - Labrador - The Straits

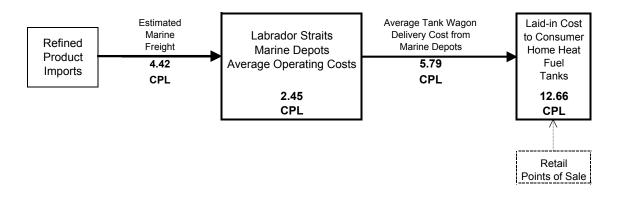
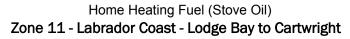


Figure H11 SUPPLY CHAIN COST DIAGRAM



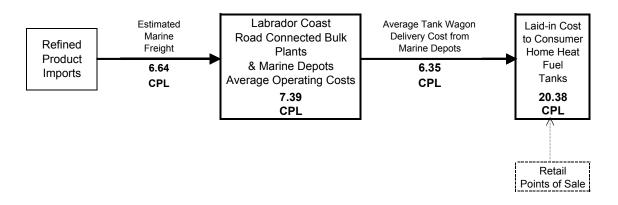


Figure H11-a

SUPPLY CHAIN COST DIAGRAM

Home Heating Fuel (Stove Oil) Zone 11a - Labrador Coast South - (Isolated Communities)

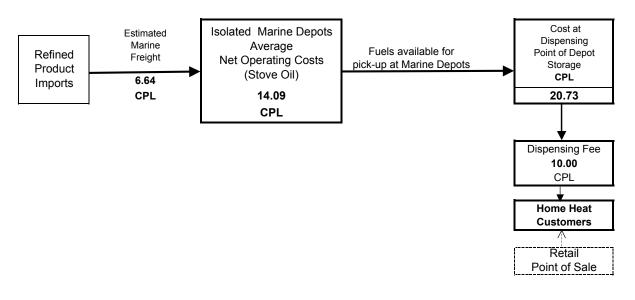


FIGURE H11-b

SUPPLY CHAIN COST DIAGRAM Home Heating Fuel (Stove Oil)

Zone 11b - Williams Harbour - Norman Bay - Other Isolated Coastal Communities (Drums from Charlottetown or Post Hope Simpson shipped via Freight Ferry)

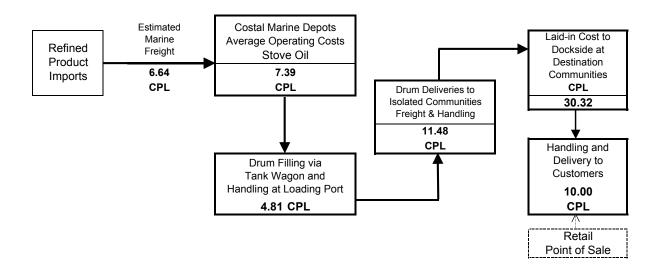


Figure H12

SUPPLY CHAIN COST DIAGRAM

Home Heating Fuel (Stove Oil) Zone 12 - Central Labrador (Goose Bay and Area)

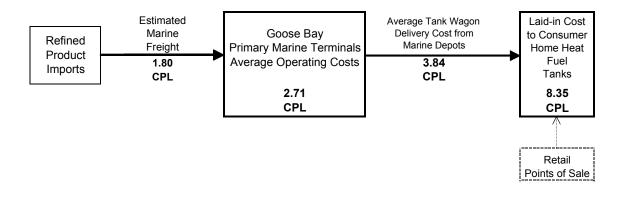


FIGURE H13

SUPPLY CHAIN COST DIAGRAM

Home Heating Fuel (Stove Oil)

Zone 13 - Western Labrador (Labrador City and Wabush)

Product from Labrador City Rail Bulk Plant

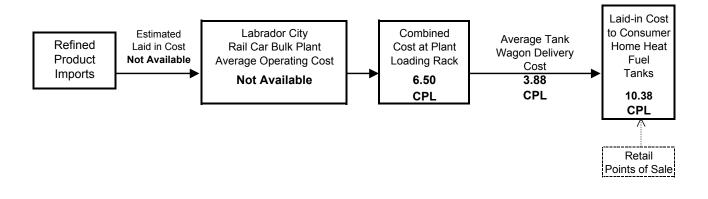
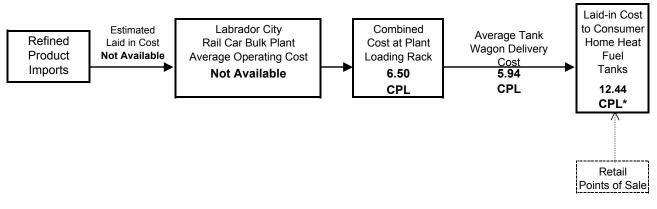


FIGURE H13a

SUPPLY CHAIN COST DIAGRAM

Home Heating Fuel (Stove Oil) Zone 13a - Churchill Falls - Western Labrador

Product from Labrador City Rail Bulk Plant



* Hypothetical numbers since there is no home heating fuel oil demand at Churchil Falls -All electrically heated homes

Figure H14

SUPPLY CHAIN COST DIAGRAM

